Minimum Disclosure Document



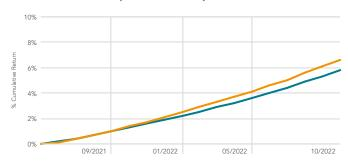
# **Investment Objective**

The investment objective is to provide a medium whereby investors can obtain undivided participation in a diversified portfolio of money market instruments and assets in liquid form.

# **Investment Approach**

The Sasfin BCI High Grade Money Market Fund is a local money market portfolio. The primary performance objective of the portfolio is to obtain as high a level of current income as is consistent with preservation and liquidity. Capital gains will be of an incidental nature. The portfolio predominantly invests in investment grade assets of issuers that demonstrate high levels of effective governance in their operating model. The portfolio is managed in compliance with prudential investment guidelines for retirement funds in South Africa as well as in compliance with the Medical Schemes Act's investment guidelines to the extent allowed for by the Act.

# **PERFORMANCE** (Net of Fees)



Sasfin BCI High Grade Money Market Fund (E)
Fund Benchmark

Cumulative (%)	1 Year	3 Years	5 Years	10 Years	Since Inception
Fund	5.20	-	-	-	6.64
Fund Benchmark	4.45	-	-	-	5.83
Annualised (%)					
Fund	5.20	-	-	-	4.77
Fund Benchmark	4.45	-	-	-	4.19
Inception date: 14 Jun 202	1				

Annualised return is the weighted average compound growth rate over the period measured.

Risk Statistics	J	,	Highest and Lowest		
Fund	1 Year	3 Years	Calendar year	performance since inception	
Standard deviation	0.20%	-	High	-	
Maximum drawdown	_	_	Low	=	

# **Monthly Returns**

	JAN	FEB	MAR	APR	MAY	JUN	JUL	AUG	SEP	OCT	NOV	DEC	YTD
2022	0.4	0.4	0.4	0.4	0.4	0.4	0.4	0.5	0.5	0.5	-	-	4.45
2021	-	-	-	-	-	-	0.3	0.3	0.3	0.3	0.3	0.4	2.00

### **Portfolio Information**

Portfolio Manager: Sasfin Asset Managers Launch date: 14 Jun 2021 Portfolio Value: R 409 159 299 NAV Price (Fund Inception): 100 cents NAV Price as at month end: 100.00 cents JSE Code: SBHGFE ZAE000298550 ISIN Number: ASISA Category: SA Interest Bearing Money Market Fund Benchmark: SteFI Call Deposit index Minimum Investment Amount: None #Monthly Fixed Admin Fee: Refer page 2 notes Valuation: Daily Valuation time: 12:00 11:30 Transaction time: Regulation 28: Yes Date of Income Declaration: Monthly

# Date of Income Payment: Income Distribution (cpu)

Nov-21	Dec-21	Jan-22	Feb-22	Mar-22	Apr-22
0.34	0.40	0.39	0.36	0.41	0.40
May-22	Jun-22	Jul-22	Aug-22	Sep-22	Oct-22
0.42	0.42	0.43	0.49	0.49	0.53

2nd working day of new month

#### Fee structure

Annual Service Fee: 0.17% (Incl. VAT)

Performance Fee: None

\* Total Expense Ratio (TER): Jun 22 : 0.20% (PY: 0.20%)

Performance fees incl in TER: Jun 22 : 0.00% (PY: 0.00%)

Portfolio Transaction Cost: Jun 22 : 0.00% (PY: 0.00%)

Total Investment Charge: Jun 22 : 0.20% (PY: 0.20%)

All percentages include VAT

# Risk profile

Risk					
	Low	Low-Mod	Mod	Mod-High	High
Term					
	1-3 years	3+ years	3-5 years	5 years	7+ years


#### Low Risk

- This portfolio has no equity exposure or in some cases up to 10% equity exposure, resulting in low risk, stable investment returns.
- Where the asset allocation contained in this MDD reflects offshore exposure, the portfolio is exposed to currency risks.
- The portfolio is exposed to default and interest rate risks.
- The portfolio is suitable for shorter term investment horizons.

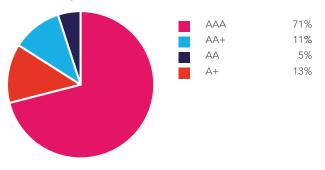
**31 OCTOBER 2022** 

# **Portfolio Holdings**

Effective Exposure	(%)	As at 30 Sep
Domestic Cash	87.50	
Domestic Bonds	12.50	



# **Credit Exposure**



# Information & Disclosures

Risks: Certain investments - including those involving futures, options, equity swaps, and other derivatives may give rise to substantial risk and might not be suitable for all investors. Where foreign securities are included in the portfolio there may be additional risks such as potential constraints on liquidity and repatriation of funds, macroeconomic risk, political risk, foreign exchange risk, tax risk, settlement risk as well as potential limitations on

the availability of market information. \* Total Expense Ratio (TER): Please note: A higher TER ratio does not necessarily imply a poor return, nor does a low TER imply a good return. The current TER cannot be regarded as an indication of future TER's. Transaction Costs are a necessary cost in administering the Fund and impacts Fund returns. It should not be considered in isolation as returns may be impacted by many other factors over time including market returns, the type of Fund, the investment decisions of the investment manager and the TER. The prior year ("PY") TER and Transaction cost calculations are based upon the portfolio's direct costs for the

financial year ended 30 June 2022, whilst the underlying portfolios' ratio and cost calculations are based upon their most recent published figures, being 30 June 2022. Effective Annual Cost: Boutique Collective Investments adopted the ASISA Standard on Effective Annual Cost ("EAC"). The EAC measure allows you to compare charges on your investments as well as their impact on your investment returns prior to investing. For further information regarding the ASISA Standard on Effective Annual Cost and access to the EAC calculator please visit our website at www.bcis.co.za. BCI calculates the EAC as per the ASISA standard for a period of 3 years up till the most recent TER reporting period. #Monthly Fixed Admin Fee: R15 excl. VAT which will apply to all direct investor accounts with balances of less than R100 000 at month end, unless an investor transacts online, in which case no such fee will be levied. Date Issued 14 November 2022.

#### **Total Investment Charges**

* Total Expense Ratio (TER)	Transactional Cost (TC)	Total Investment Charge (TER & TC)	
0.20%	0.00%	0.20%	
Of the value of the Fund was incurred as expenses relating to the administration of the Fund.	Of the value of the Fund was incurred as costs relating to the buying and selling of the assets underlying the Fund.	Of the value of the Fund was incurred as costs relating to the investment of the Fund.	

FAIS Conflict of Interest Disclosure Please note that your financial advisor may be a related party to the co-naming partner and/or BCI. It is your financial advisor's responsibility to disclose all fees he/she receives from any related party. The portfolio's TER includes all fees paid by portfolio to BCI, the trustees, the auditors, banks, the co-naming partner, underlying portfolios, and any other investment consultants/managers as well as distribution fees and LISP rebates, i applicable. The portfolio's performance numbers are calculated net of the TER expenses. The investment manager earns a portion of the service charge and performance fees where applicable. In some instances portfolios invest in other portfolios which form part of the BCI Scheme. These investments will be detailed in this document, as applicable

Investment Manager: Sasfin Asset Managers (Pty) Ltd is an authorised Financial Service Provider FSP 21664. Additional information, including application forms, annual or quarterly reports can be obtained from BCI, free of charge or can be accessed on our website www.bcis.co.za. Valuation takes place daily and prices can be viewed on our website (www.bcis.co.za) or in the daily newspaper. Actual annual performance figures are available to existing investors on request. Upon request the Manager will provide the investor with portfolio quarterly investment holdings reports.

#### **Management Company Information**

Boutique Collective Investments (RF) (Pty) Limited | Catnia Building, | Bella Rosa Village, Bella Rosa Street, I Bellville, 7530 | Tel: +27 (0)21 007 1500/1/2 | +27 (0)21 914 1880 + Fax: 086 502 5319l+ Email: clientservices@bcis.co.za + www.bcis.co.za

#### **Custodian / Trustee Information**

The Standard Bank of South Africa Limited



DISCLAIMER Boutique Collective Investments (RF) (Pty) Ltd ("BCI") is a registered Manager of the Boutique Collective Investments Scheme, approved in terms of the Collective Investments Schemes Control Act, No 45 of 2002 and is a full member of ASISA. Collective Investment Schemes in securities are generally medium to long term investments. The value of participatory interests may go up or down and past performance is not necessarily an indication of future performance. BCI does not guarantee the capital or the return of a portfolio. Collective Investments are traded at ruling prices and can engage in borrowing and scrip lending. A schedule of fees, charges and maximum commissions is available on request. BCI reserves the right to close the portfolio to new investors and reopen certain portfolios from time to time in order to manage them more efficiently. Additional information, including application forms, annual or quarterly reports can be obtained from BCI, free of charge. Performance figures quoted for the portfolio are from Morningstar, as at the date of this minimum disclosure document for a lump sum investment, using NAV-NAV with income reinvested and do not take any upfront manager's charge into account. Income distributions are declared on the ex-dividend date. Actual investment performance will differ based on the initial fees charge applicable, the actual investment date, the date of reinvestment and dividend withholding tax.BCI retains full legal responsibility for the third party named portfolio. Although reasonable steps have been taken to ensure the validity and accuracy of the information in this document, BCI does not accept any responsibility for any claim, damages, loss or expense, however it arises, out of or in connection with the information in this document, whether by a client, investor or intermediany. This document should not be seen as an offer to purchase any specific product and is not to be construed as advice or guidance in any form whatsoever. Investors are encouraged to obtain independent professional investment and taxation advice before investing with or in any of BCI's products. Access the BCI Privacy Policy and the BCI Terms and Conditions on the BCI website (www.bcis.co.za). A money market portfolio is not the same as a bank deposit account. The price is targeted at a constant value. The total return to the investor is made up of interest received and any gain or loss made on any particular instrument. In most cases the return will merely have the effect of increasing or decreasing the daily yield, but that in the case of abnormal losses it can have the effect of reducing the capital value of the portfolio. Excessive withdrawals from the portfolio may place the portfolio under liquidity pressures and in such circumstances a process of ring-fencing of withdrawal instructions and managed pay-outs over time may be followed. The yield is calculated using an annualised seven day rolling average.